

# Design-Craft.

Great design. Greater capacity.

# Great design. Greater capacity.

Introducing Design-Craft<sup>®</sup> cabinets with more space inside, for everything. It's the look you want, with the space your family needs.


With more room in every wall cabinet, you have a place literally for everything, including your entire stemware collection, large dinner plates and serving bowls that will not fit into a 12" deep traditional framed cabinet. Also with Design-Craft, you can store more in every drawer with up to 60% more space inside; graters, ladles and other odd-sized utensils no longer get caught when opening the drawer. And, with more space inside, Design-Craft everyday storage solutions fit your family's unique storage needs.

#### **DESIGN-CRAFT BENEFITS:**

- (1) Deeper cabinet storage
- (2) More drawer space
- (**3**) Tailored organization

Design-Craft<sup>®</sup> cabinets give you the look you want, and are built to last with a Lifetime Limited Warranty.





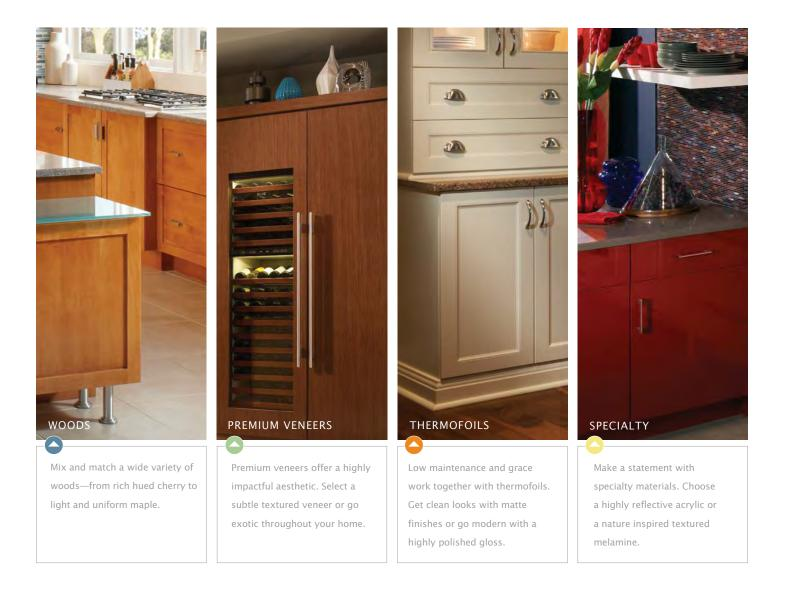
Matte Glass Charcoal. THIS PAGE: Providence Flat Panel maple White Icing Classic.





# You, through and through.

Whether traditional, transitional or contemporary, your vision for your new room is completely possible with the Design-Craft palette of materials. Choices range from woods and veneers to tough thermofoil and dramatic acrylics.





#### Potter's Mill Reverse Raised Panel

ASK YOUR DESIGNER about incorporating decorative aluminum feet to create a stylish foundation to a very functional island.







# Park Place Flat Panel

ACCESSORIZE with accents, such as corbels and turned legs to embellish square corners and enhance shelves.



HERE'S HOW we created this look:

Park Place Flat Panel maple White Chocolate Classic and cherry Tumbleweed.



#### Park Place Flat Panel

DID YOU KNOW? A beautifully crafted wood mantel is one more way to uniquely customize your home with Design-Craft.







# Sonoma Reverse Raised Panel

DISCOVER MORE functionality with matching wood tops or shelves to keep frequently used items easily within reach.

HERE'S HOW we created this look:

Sonoma Reverse Raised Panel cherry Harvest Bronze Ebony Glaze and Highlight and Ginger Snap Ebony Glaze and Highlight.





# Potter's Mill Reverse Raised Panel

ASK YOUR DESIGNER about the variety of stainless steel range hoods to complement the unique styles and colors you can get with Design-Craft.

HERE'S HOW we created this look:

Potter's Mill Reverse Raised Panel knotty alder Chestnut Ebony Glaze and Highlight and maple Castle Rock Sheer.





# **Providence Flat Panel**

DID YOU KNOW? You can add finishing touches to your home, such as a customized rolling cart that matches your cabinetry.

HERE'S HOW we created this look: Providence Flat Panel maple White Icing Classic with oak Espresso accents.



### Brookhill Raised Panel and Devonshire Beaded Panel

DID YOU KNOW? There are over 16 different wood species to select from, providing endless ways for you to mix character and color.





### Bella

10

ACCESSORIZE large appliances, such as built-in refrigerators and freezers, with panels that match your cabinets to create a cohesive flow in your kitchen.

HERE'S HOW we created this look: Bella wenge Natural; Island in Eaton Dune with Brava Gloss Glass Sand.



# Bella, Providence Flat Panel and Venice Raised Panel

11

DISCOVER MORE possibilities to create one-of-a-kind furniture pieces like the Venice hutch—just one of many customized ideas available with Design-Craft.

HERE'S HOW we created this look:

Bella sycamore Natural, Providence Flat Panel maple Harbor Mist Coastal and Venice Raised Panel cherry Espresso.

8





# Bella and Eaton

ASK YOUR DESIGNER about the creative combinations of materials, including aluminum doors with decorative glass to accentuate a space or define a focal point.

HERE'S HOW we created this look: Bella bamboo Natural and Eaton thermofoil Pearl Gloss.





# Lincoln and Dana Pointe Beaded Panel

DID YOU KNOW? Design-Craft offers hundreds of decorative crown and base molding combinations to complement and enhance every design style.

HERE'S HOW we created this look: Lincoln thermofoil Dune and Dana Pointe Beaded Panel maple Amaretto.



Wattsburg thermofoil Tigereye Walnut, Mission Flat Panel quartersawn oak Seagrass Coastal.

# Wattsburg and Mission Flat Panel

DID YOU KNOW? Your designer can help you create amazing spaces inside and outside of your home, such as an office with plenty of storage and style to suit your needs.





#### Eaton



ASK YOUR DESIGNER how low maintenance thermofoils can



## **Gibson and Bella**

1

ASK YOUR DESIGNER about mixing materials to add depth to your design. Richly stained premium veneer and reeded patterned glass bring this high-gloss acrylic kitchen down-to-earth.

# HERE'S HOW we created this look Gibson acrylic Charcoal Gray and Be Espresso.

straight-grain cherry



#### Bella

ASK YOUR DESIGNER how MDF material is a great alternative to painted maple, with the same stylish look.





### Gibson and Mission Flat Panel

ASK YOUR DESIGNER about the elegant look of high-gloss acrylic finishes and let your kitchen be a true reflection of your personality.







# Pike's Peak and Brava

GO BOLD by mixing textured wood grains and glass in multiple layers for a timeless, modern arrangement.

HERE'S HOW we created this look: Pike's Peak textured melamine Tobacco and Brava Gloss Glass Mocha.



### Pike's Peak and Gibson

BE BOLD and bring together the look of reclaimed wood with splashes of crisp, bright whites for a European-inspired look that delights the senses.





# Organize. Do More With More Space.

Tailor your family's unique storage needs with creative cabinet options.



Add savvy storage with a variety of quickaccess cabinets to streamline your kitchen activities.



#### ORGANIZE


No more searching in the dark interior of a corner base cabinet—these inspired corner base shelves with non-skid shelves easily rotate out for instant access.



Sometimes it's the simple accessories that provide the most pay-off. Large items such as cookie sheets, muffin tins and pizza stones are easily found with a tray divider base with adjustable partitions.

POTS AND PANS STORAGE

Store lids and oversized cookware in generous Design-Craft interiors.







 SMART SINK BASE On-the-door shelving is just one option for handy under sink storage.



ROLL-OUT TRAY STORAGE Turn even the smallest space into smart pantry storage.  FULL ACCESS CORNER BASE STORAGE Get spectacular use out of a typically dark, underutilized cabinet.





TIERED CUTLERY DIVIDER 
An innovative sliding tray makes this drawer system serve double-duty.





Ideal for perishables, simply snap on the section lid and keep food safely stored.

BIN STORAGE A PEG BOARD DRAWER ORGANIZER ables, simply snap lid and keep food Use an imaginative peg system to adjust to your ideal storage needs.

 DRAWER DIVIDER ORGANIZER
 An alternative to pegs, these easy-to-use drawer dividers provide unique storage opportunities.

# Organize.

#### ▼ TALL PULL-OUT STORAGE

The ideal, two-sided access cabinet for maximum storage of everyday necessities.



▼ TIERED HIDDEN STORAGE

More space inside never looked so organized. This full-height door cleverly disguises two extra drawers for maximum storage.





 POP-UP MIXER STAND Sturdy, built-in stand conveniently tucks away in seconds.



DOUBLE-DUTY RECYCLING
 Quickly and conveniently sort waste and recycling.

#### DEEP DRAWER DIVIDERS -

Adjustable dividers in a full-extension drawer to accommodate spring form pans, bundt pans and more.





SPICE DRAWER INSERT A Spices are stored conveniently at waist-height, easily within reach.



 PULL-OUT PANTRY Two-sided, base level access of larger items, with non-skid shelving.



# Wood Door Styles

Each natural wood style is finished with a satin or semi-gloss finish top-coat that preserves the beauty of your room, and protects against day-to-day wear.

The rustic nature of this light brown wood showcases pin knots, open and closed knots, and mineral streaks that are embedded in uniform straight-grain patterns.

#### KNOTTY ALDER

-





The esteemed look of cherry ranges from light pink to varying shades of brown, and deepens in color with age. figured appearance. Oak ranges in color from light tan to brown.

The unique cutting of this oak

creates close-knit vertical grain

patterns that display a textured and



Arching grain patterns are typical of the classic oak species. Natural wood colors range from light tans to dark reds and browns.



Bold, prominent grain patterns are characteristic of hickory. Additional features include: burls, pin knots, mineral streaks and small sound knots.

HERE'S HOW we created this look: Park Place Flat Panel maple White Chocolate Classic and cherry Tumbleweed.

▲)

The smooth texture and uniform

grain patterns have a visible

color range of creamy white to

varying shades of brown, and

turns amber with age.

# Wood Door Styles

Variety of styles shown, visit DesignCraftCabinets.com for the full selection.

LOXLEY FLAT PANEL

 POTTER'S MILL FLAT PANEL cherry eagle rock sable glaze and highlight



VICTORIA RAISED PANEL cherry natural





 MADISON RAISED PANEL cherry appaloosa

DEVONSHIRE RAISED PANEL
 maple islander coastal





 VALENCIA RAISED PANEL maple rumberry ebony glaze and highlight

DEVONSHIRE FLAT PANEL maple chai latte classic


# Wood Door Styles


BAHAMAS

knotty alder harvest bronze ebony glaze and highlight



HUDSON FALLS
 FLAT PANEL
 quartersawn oak
 cottage white sheer





 CALISTOGA RAISED PANEL knotty alder peppercorn





DANA POINTE BEADED PANEL
 oak carriage black classic







- PROVIDENCE REVERSE RAISED hickory amaretto ebony glaze and highlight
- ARK PLACE REVERSE RAISED PANEL hickory sangria



# Wood Finishes

Design-Craft enhances and prolongs the beauty of your wood choice with a selection of finish types that seal against scuff and wear, for a room that's as beautiful in ten years as it is today.



HERE'S HOW we created this look:

Sonoma Reverse Raised Panel cherry Harvest Bronze Ebony Glaze and Highlight and Ginger Snap Ebony Glaze and Highlight.

### Stain and Glaze

From a standard stain to the rich patina of a glaze, select the finish technique that suits your décor.



#### HIGHLIGHT ONLY



STAIN

HIGHLIGHT ONLY

Hand brushing glaze on doors, molding and accessories to accent and define detail without changing the overall base color.



SANDALWOOD



SANDALWOOD BURNT SIENNA HIGHLIGHT ONLY

#### GLAZE AND HIGHLIGHT

The best of both worlds—glazing to change the base color and highlighting to define details on doors, moldings and accessories.



SANDALWOOD BURNT SIENNA GLAZE AND HIGHLIGHT

### 54 Design-Craft.

# **Painted Finishes**

Express yourself in color, then select from four paint treatments—Classic, Paint with Glaze and Highlight, Highlight only or Heirloom—to achieve a look you will love.

#### CLASSIC FEATURES:

- Base primer fill coat for a smooth surface
- Complete enamel coverage for lustrous color

#### GLAZE OR HIGHLIGHT FEATURES:

- Glaze adds a patina over the base color
- Highlight defines details on doors, moldings and accessories

#### HEIRLOOM FEATURES:

- Random distressing
- Artful sand-through
- Softly sanded corners







 GLAZE AND HIGHLIGHT applicable to wood maple door styles

 CLASSIC applicable to wood maple door styles





 GLAZE AND HIGHLIGHT WITH HEIRLOOM DISTRESSING applicable to wood maple door styles – Carriage Black available in additional species

#### HIGHLIGHT ONLY

Hand brushing glaze on doors, molding and accessories to accent and define detail without changing the overall base color.



SAFFRON



SAFFRON MOCHA HIGHLIGHT ONLY

GLAZE AND HIGHLIGHT

The best of both worlds—glazing to change the base color and highlighting to define details on doors, moldings and accessories.



SAFFRON MOCHA GLAZE AND HIGHLIGHT

# Distressing

Create the exact look you want with specialty distressing, offered in three levels of character—lightly with heirloom, subtly worn with Antique and weather-beaten with Legacy. Specialty finish Appaloosa gives you true-to-life aging.



 LEGACY distressing applicable to select wood door styles on select stain with glaze and highlight finishes

#### ▼ HEIRLOOM distressing

applicable to select wood door styles on select paint with glaze and highlight finishes



APPALOOSA knotty alder appaloosa applicable to select wood door styles



#### ▼ ANTIQUE distressing

applicable to select wood door styles on select stain with glaze and highlight finishes





#### HEIRLOOM DISTRESSING FEATURES:

- Dents (automated)
- Softly sanded corners

#### ANTIQUE DISTRESSING FEATURES:

- Hand applied dents
- Softly sanded corners

#### LEGACY DISTRESSING FEATURES:

- Hand applied dents
- Softly sanded corners
- Knife splits
- Worm holes
- Brush spatter
- Chisel marks

#### APPALOOSA DISTRESSING FEATURES:

- Hand applied dents
- Softly sanded corners
- Knife splits
- Worm holes
- Chisel marks
- Brush spatter
- Brushed glaze accents

# **Specialty Finishes**

If your vision includes incredibly detailed, historic looks, take a closer look at the Coastal, Vineyard and Stoney Brooke specialty finish treatments.

#### COASTAL COLLECTION

#### COASTAL COLLECTION FEATURES:

- Color-washed stain (sheer)
- Dry hand-brushed accent (coastal)
- Available on wood and premium veneer door styles



🖝 islander coastal





cottage white sheer

#### igwedge white sand coastal





A harbor mist coastal

VINEYARD FEATURES:

- Deep red stain base
- Black glaze application
- Glaze brush blending
- Available on wood door styles



▲ castle rock sheer



▲ VINEYARD

#### STONEY BROOKE FEATURES:

- Multiple glaze materials onto stain
- Thicker than normal glaze
- Varying shades of glaze
- Textural feel and appearance
- Available on oak, quartersawn oak and straight-grain red oak

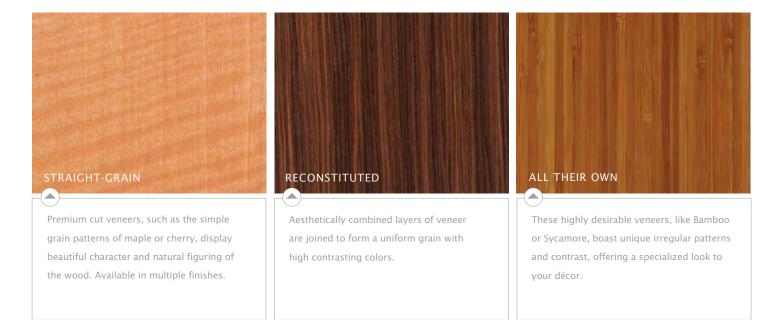


STONEY BROOKE COLLECTION greystone



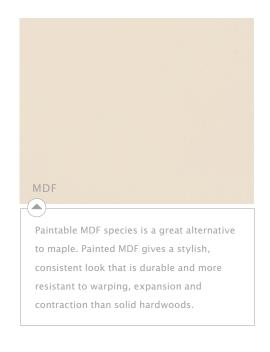
# **Premium Veneer Styles**

Premium hardwood veneer styles offer uniqueness in color and pattern, creating an exotic feel to your room. Available exclusively on the Bella door style.



# **MDF Door Styles**

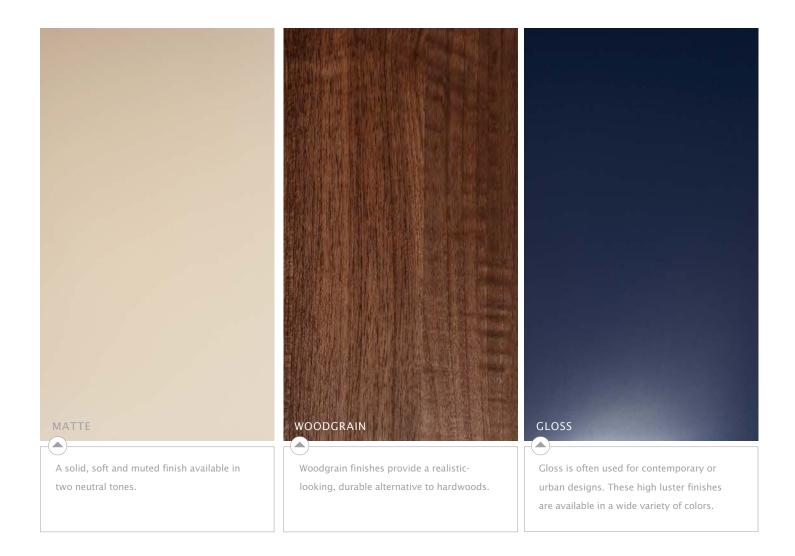
Available exclusively on the Bella door style with classic paint.





# Thermofoil

Thermofoil offers realistic wood grains, deep colors and protective gloss, satin or matte layers resulting in lustrous and durable finishes. Visit DesignCraftCabinets.com for a full selection.



# **Thermofoil Panel Styles**

 WINTERBERRY golden applewood available in matte and woodgrain finishes




▲ WATTSBURG tigereye walnut available in matte and woodgrain finishes

#### FENWICK polar

available in matte finishes





 EATON amber walnut available in matte, woodgrain and gloss finishes


# Acrylic Styles and Finishes

Acrylic styles and finishes create the ultimate in drama when incorporated into your new room. Created by applying a thick layer of clear gloss to a specialized base, the acrylic material provides a rich, high-gloss finish. Take care of an acrylic finish with careful buffing and polishing, which will remove minor scratches.



HERE'S HOW we created this look: Gibson acrylic Gardenia with Catania Stainless Steel and Frosted Glass accents

HIGH GLOSS ACRYLIC



GIBSON cornflower blue

### The Remnants Collection

The Remnants Collection, Design-Craft's newest addition, is fashioned with advanced European technology using textured melamine material to emulate the tones and characteristics found in time-worn woods. It is available in four finishes in the Pike's Peak door style—each finish has a unique grain pattern and texture. The Remnants Collection is a striking complement to painted, metal or glass doors. Ask your designer for a sample, and *feel* the artistry for yourself.



HERE'S HOW we created this look: Pike's Peak textured melamine Tobacco.




Pike's Peak Silver Moss





### **Decorative Inserts and Doors**

Design-Craft offers a variety of door insert options, including decorative glass and mullion grids that add beauty and personality to your cabinets. Available on most standard wood, premium veneer and thermofoil styles.

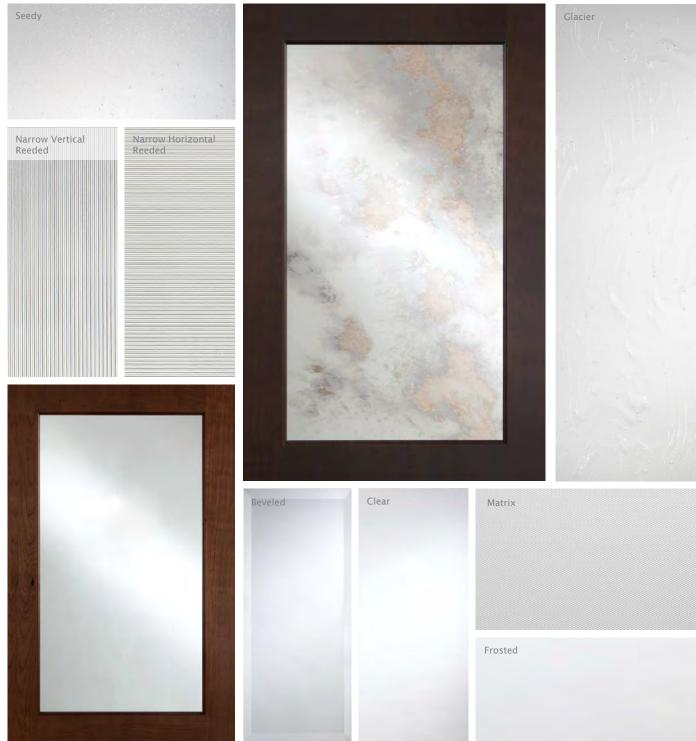


HERE'S HOW we created this look:

Calistoga maple Finish Select "Robin's Egg Blue", featuring Eclipse Mullion.

### **Decorative Inserts**

available in wood, premium veneer and thermofoil styles



▼ EPIC mirror shown on Brookhill

STANDARD mirror shown on Brookhill



# **Decorative Doors**

#### MISSION TRANSOM (wood lowe

available in wood, premium veneer, thermofoil and acrylic styles





r) mullion



 CARLTON oil-rubbed bronze with frosted glass  CANTANIA matte aluminum with Vertical Reeded Glass



CANTERBURY mullion



▼ POLARIS mullion

▼ STYLE B art glass

## Peace and Quiet. Standard.

Design-Craft has built-in benefits that may not be top-of-mind, but are definitely appreciated once installed.

QUIET CLOSING doors
 Special 110° opening door hinges slow the occasional slam for a peaceful kitchen, day and night.



QUIET CLOSING drawers
 A simple push will get these drawers going into the closed position, softly and quietly.

# Quality Inside and Out.

Design-Craft cabinets are created one at a time, one order at a time. Your cabinets are built to your exact specifications for style, organization and detailing. Inside every cabinet, you'll find exceptional craftsmanship and unique benefits.



▲ HEAVY-DUTY standard furniture board or upgraded plywood cases (sides, bottoms and floors). The ultimate in confidence with ¾" thick materials; 33% thicker than most framed cabinets.

▼ MAPLE natural melamine interior

A beautiful, natural-looking maple melamine interior applied to standard furniture board or natural maple veneer interiors applied to upgraded plywood.





▲ WHITE melamine interiors

A bright, fresh cabinet interior greets you every time with white melamine, applied to either standard furniture board or upgraded plywood.

# Standard

Design-Craft brings premium features to every product as standard.



▲ ¾" THICK FURNITURE BOARD end panels



▲ 5/8" THICK SOLID-WOOD DOVETAIL drawers

# Upgrades

Upgrade options allow you to choose the look and level of performance you desire in your home.



▲ ¾ THICK PLYWOOD end panels



METAL DRAWERS
 Easy-clean metal drawer sides and bottom make a bright, fresh complement to contemporary kitchens.

### **Explore More**

# Digital Design-Craft. Let your fingertips do the designing.

At DesignCraftCabinets.com we offer photos, visualizer tools and detailed information on all the possibilities for your new Design-Craft room. Discover great design and greater capacity.



# DesignCraftCabinets.com

STYLES

VISUALIZE

ORGANIZE

ACCESSORIZE

#### Printing Limitations

Product photography and illustrations have been reproduced as accurately as print and web technologies permit. To ensure highest satisfaction, we suggest you view an actual sample from your nearest Design-Craft dealer for best color, wood grain and finish representation.

#### Product Availability

Styles and product availability may vary slightly from those shown in this catalog due to material availability and/or improvements to our designs. Specifications are subject to change without notice. Check with your authorized dealer for product specifications before planning your kitchen.



Kitchen Cabinet Manufacturers Association Environmental Stewardship Program All products impact the environment. For ESP program criteria, visit greencabinetsource.org



Design-Craft Cabinets may help your building or project achieve LEED certification by contributing towards credits in two areas:

Materials and Resources and Regional Materials.

# Design-Craft.

# Great design. Greater capacity.

Introducing Design-Craft<sup>®</sup> cabinets by Elkay<sup>®</sup> with more space inside, for everything. It's the look you want, with the space your family needs.

## Get more at: DesignCraftCabinets.com

Design-Craft manufactured by



AMERICAN PRIDE. A LIFETIME TRADITION.

Like your family, the Elkay family has values and traditions that endure. For almost a century, Elkay has been an American, family-owned and operated company, providing thousands of jobs that support our families and communities.



